




# KFB: Key Facts For Buyers

A Guide to This Property & the Local Area

Monday 25<sup>th</sup> March 2024



FISHER CLOSE, HERSHAM, WALTON-ON-THAMES, KT12

#### **James Neave**

38 High Street Walton on Thames Surrey KT12 1DE 01932 221 331 lily@jamesneave.co.uk www.jamesneave.co.uk





# Property

### **Overview**









#### **Property**

Detached Type:

**Bedrooms:** 

Floor Area:  $839 \text{ ft}^2 / 78 \text{ m}^2$ 

Plot Area: 0.05 acres Year Built: 1983-1990 **Council Tax:** Band E **Annual Estimate:** £2,639 **Title Number:** SY545320

**UPRN**: 100061329238 Last Sold £/ft<sup>2</sup>:

Freehold

£560

#### **Local Area**

**Local Authority:** Elmbridge **Conservation Area:** 

Flood Risk:

• Rivers & Seas

Surface Water

No

Very Low

Medium

#### **Estimated Broadband Speeds**

(Standard - Superfast - Ultrafast)

15

Tenure:

**75** mb/s 1000

mb/s



mb/s





#### **Mobile Coverage:**

(based on calls indoors)











#### Satellite/Fibre TV Availability:























# Planning History

### This Address



Planning records for: 37, Fisher Close, Hersham, Walton-on-thames, KT12 5PN

Reference - 2022/0827

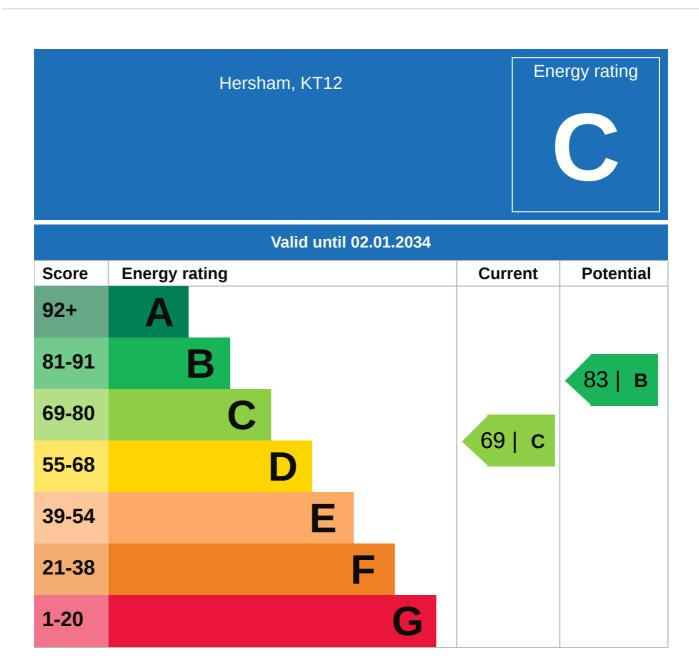
**Decision:** Final Decision

Date: 24th March 2022

Description:

Tree Preservation Order EL183 - Crown reduce 1 x Oak and 1 x Horse Chestnut.





### Property

### **EPC - Additional Data**



#### **Additional EPC Data**

**Property Type:** House

Build Form: Detached

**Transaction Type:** Marketed sale

**Energy Tariff:** Single

Main Fuel: Mains gas (not community)

Main Gas: Yes

Flat Top Storey: No

**Top Storey:** 0

**Glazing Type:** Double glazing installed during or after 2002

**Previous Extension:** 1

**Open Fireplace:** 0

**Ventilation:** Natural

Walls: Cavity wall, as built, insulated (assumed)

Walls Energy: Good

**Roof:** Pitched, 250 mm loft insulation

**Roof Energy:** Good

**Main Heating:** Boiler and radiators, mains gas

Main Heating Controls:

Programmer, room thermostat and TRVs

**Hot Water System:** From main system

**Hot Water Energy** 

**Efficiency:** 

Good

**Lighting:** Low energy lighting in all fixed outlets

Floors: Suspended, no insulation (assumed)

**Total Floor Area:** 78 m<sup>2</sup>

# Schools

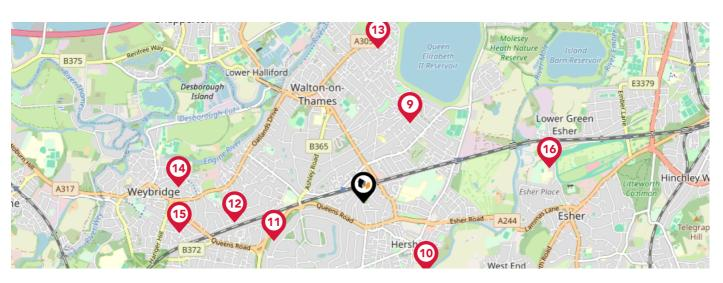




		Nursery	Primary	Secondary	College	Private
1	Three Rivers Academy			$\bigcirc$		
_	Ofsted Rating: Good   Pupils: 1039   Distance:0.28					
<b>(2)</b>	Bell Farm Primary School					
<u> </u>	Ofsted Rating: Good   Pupils: 660   Distance: 0.4					
<u></u>	Westward School					
<b>9</b>	Ofsted Rating: Not Rated   Pupils: 125   Distance:0.42					
4	The Danesfield Manor School					
	Ofsted Rating: Not Rated   Pupils: 129   Distance:0.49					
	Cardinal Newman Catholic Primary School					
<b>9</b>	Ofsted Rating: Good   Pupils: 405   Distance:0.71					
	North East Surrey Secondary Short Stay School					
<b>9</b>	Ofsted Rating: Good   Pupils: 31   Distance:0.73			<b>✓</b>		
7	Cleves School					
	Ofsted Rating: Outstanding   Pupils: 720   Distance:0.77					
8	Ashley Church of England Primary School					
	Ofsted Rating: Requires Improvement   Pupils: 567   Distance:0.81		$\checkmark$			

# **Schools**

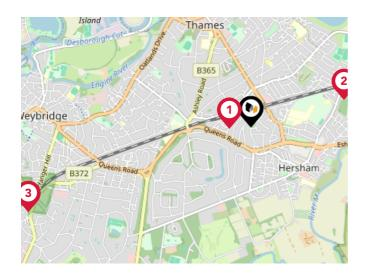




		Nursery	Primary	Secondary	College	Private
9	Walton Oak Primary School Ofsted Rating: Good   Pupils: 473   Distance: 0.86		<b>✓</b>			
10	Burhill Primary School Ofsted Rating: Good   Pupils: 634   Distance:0.86		<b>✓</b>			
11)	Walton Leigh School Ofsted Rating: Outstanding   Pupils: 79   Distance:0.9			$\checkmark$		
12	Oatlands School Ofsted Rating: Outstanding   Pupils: 268   Distance:1.21		$\checkmark$			
13	Grovelands Primary School Ofsted Rating: Good   Pupils: 513   Distance:1.43		<b>V</b>			
14	St James CofE Primary School Ofsted Rating: Good   Pupils: 447   Distance:1.72		<b>✓</b>			
<b>15</b>	Manby Lodge Infant School Ofsted Rating: Good   Pupils: 263   Distance: 1.73		<b>✓</b>			
16	Esher Church of England High School Ofsted Rating: Good   Pupils: 1154   Distance: 1.75			$\checkmark$		

# **Transport (National)**





#### National Rail Stations

Pin	Name	Distance
1	Walton-on-Thames Rail Station	0.21 miles
2	Hersham Rail Station	0.9 miles
3	Weybridge Rail Station	2.21 miles



#### Trunk Roads/Motorways

Pin	Name	Distance
1	M3 J1	3.21 miles
2	M25 J10	3.94 miles
3	M25 J11	4.3 miles
4	M25 J9	6.22 miles
5	M4 J4A	7.75 miles



#### Airports/Helipads

Pin	Name	Distance
1	London Heathrow Airport	7.25 miles
2	London Gatwick Airport	18.4 miles
3	Biggin Hill Airport	19.35 miles
4	London City Airport	21.78 miles



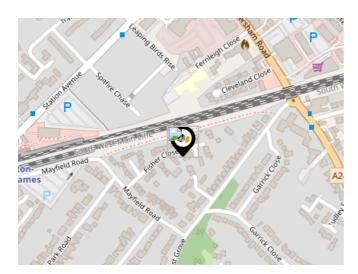
# **Transport (Local)**





### Bus Stops/Stations

Pin	Name	Distance
1	Halfway Green	0.14 miles
2	Halfway Green	0.17 miles
3	Fire Station	0.17 miles
4	Felcott Road	0.15 miles
5	Felcott Road	0.15 miles



### **Local Connections**

Pin	Name	Distance
1	Heathrow Terminal 4 Underground Station	6.1 miles
2	Hatton Cross Underground Station	6.5 miles
3	Hounslow West Underground Station	7.01 miles

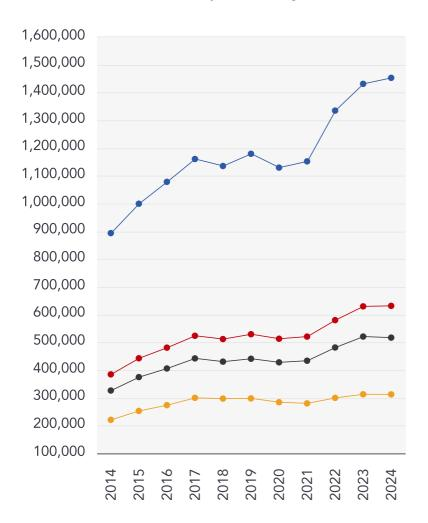


### Market

### **House Price Statistics**



### 10 Year History of Average House Prices by Property Type in KT12







# James Neave About Us





#### **James Neave**

James Neave the Estate Agents are independently-owned property specialists based on Walton on Thames High Street. We don't believe that all Estate Agents are the same. We firmly believe that the decision of which Estate Agent you instruct to sell or let your home will have an impact on the outcome. We focus on doing all we can to bring our customers complete satisfaction. Our desire to bend over backwards when necessary has won us many friends, and we are proud to say a significant proportion of our work is repeat business and referral. Establishing long-lasting relationships is key to our ongoing success.



### James Neave

### **Testimonials**



#### **Testimonial 1**



"James Neave was the answer to our long, two year search for a buyer. We previously listed with multiple agencies in the past albeit, to no avail. The frustration was quickly remedied once we listed with James Neave who showed honesty and determination, and within one month of listing, a buyer was found. Thank you James Neaves for going above and beyond limits"

#### **Testimonial 2**



"Words cannot express our sincerest thanks to you. You've made our move a reality and for that we will be forever indebted to you and your team."

#### **Testimonial 3**



"We were really impressed by all the help and advice provided by Andy and the team at James Neave . All through the process we knew if we had any issues, someone was always on hand to help . James Neave have a real understanding and focus on helping families through the difficult period of a move. Their service is first class and they truly know each client / property inside out"







# James Neave Data Quality

We are committed to comprehensive property data being made available upfront to make the home buying and selling process quicker, easier and cheaper. This is why we have partnered with Sprift, the UK's leading supplier of property-specific data.



# Contains public sector information licensed under the Open Government License v3.0

The information contained within this report is for general information purposes only and to act as a guide to the best way to market your property for the asking price.

Sprift Technologies Ltd aggregate this data from a wide variety of sources and while we endeavour to keep the information up to date and correct, we make no representations or warranties of any kind, express or implied, about the completeness, accuracy, reliability, of the information or related graphics contained within this report for any purpose.

Any reliance you place on such information is therefore strictly at your own risk. In no event will we be liable for any loss or damage including without limitation, indirect or consequential loss or damage, or any loss or damage whatsoever arising from loss of data or profits arising out of, or in connection with, the use of this report.



#### **James Neave**

38 High Street Walton on Thames Surrey
KT12 1DE
01932 221 331
lily@jamesneave.co.uk

IIIy@jamesneave.co.uk www.jamesneave.co.uk





















